LIGHTING



5*60*-RP

SkyPanel is a compact, ultra-bright and high-quality LED soft light that sets a new standard for the industry. With a design focused on form, color, beam field and output, SkyPanel represents the culmination of more than a decade of research and development of LED technology at ARRI.

SkyPanel is available in several sizes: the S30, S60, S120, and S360. The S60 is a mid-range model, featuring a light aperture of 645 x 300 mm and accommodating the vast majority of applications. The S120 is twice as long as the S60, but weighs nearly the same. Its larger light aperture makes a great soft light even better. The S30 is a smaller, more portable version; half the length of the S60, it is perfect for on-the-go mobile applications. The S360 is the largest and brightest SkyPanel with four times the output of the S60 and almost six times the aperture size. The S360 is perfect for lighting large areas with tuneable, soft light.



In addition to the fully tuneable color versions of the SkyPanel, remote phosphor versions are also available for S30 and S60. To make white LEDs, phosphors are typically placed directly on a

single blue LED. Remote phosphor technology uses many powerful blue LEDs to excite a panel coated in phosphors, which is positioned further away from the LEDs. These high-quality phosphors deliver near-perfect color rendition and outstanding light output. The remote phosphor versions of SkyPanel are roughly 10 % brighter than the color versions and have a lower price point due to less complex electronics. Different color temperature panels are available, including 2,700 K; 3,200 K; 4,300 K; 5,600 K; 6,500 K; 10,000 and Chroma Green.

Unlike other tuneable fixtures, SkyPanel makes no sacrifice when it comes to light output. SkyPanel puts out a tremendous amount of light, in a soft and uniform beam field. Brighter than a 2 kW tungsten soft light or a 6 kW tungsten space light, the SkyPanel S60 has more than enough light for most applications. At the same time, the lamphead is able to perform beautifully at lower light levels. This range of illumination and color gives users an unprecedented amount of control.

Made in Germany to the high standards for which all ARRI products are known, SkyPanel is built to last – constructed from resilient materials and assembled by hand with great care. Other features include an on-board battery input for mobile applications, LAN port for network connectivity, USB-A port for firmware updates via thumb drive, and many more.

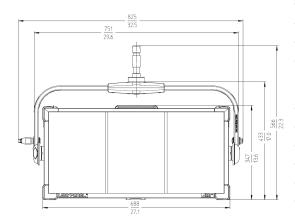
Photometric Data			Download ARRI Photometrics from the App Store and Google Play to quickly reference the photometric characteristics of all the ARRI light fixtures	
	3 m / 9.8 ft	5 m / 16.4 ft	7 m / 23 ft	9 m / 29.5 ft
S60-RP				
S60-RP: 2,700 K	1036 lx / 96 fc	373 lx / 35 fc	190 lx / 18 fc	115 lx / 11 fc
S60-RP: 3,200 K	1103 lx / 103 fc	397 lx / 37 fc	203 lx / 19 fc	123 lx /11 fc
S60-RP: 4,300 K	1238 lx / 115 fc	446 lx / 41 fc	227 lx / 21 fc	138 lx / 13 fc
S60-RP: 5,600 K	1250 lx / 116 fc	450 lx / 42 fc	230 lx / 21 fc	139 lx / 13 fc
S60-RP: 6,500 K	1244 lx / 116 fc	448 lx / 42 fc	229 lx / 21 fc	138 lx / 13 fc
S60-RP: 10,000 K	1288 lx / 120 fc	464 lx / 43 fc	237 lx / 22 fc	143 lx / 13 fc
S60-RP: Chroma Green	2052 lx / 191 fc	739 lx / 69 fc	377 lx / 35 fc	228 lx / 21 fc

Order No. Description L0.0007068 S60-RP; 3,200 K; Manual; Blue/Silver; 3 m DC Cable; S60/S120 PSU with Rail Mount Adapter; Remote Phosphor Panel 3,200K; powerCON Edison cable L0.0007069 S60-RP; 3,200 K; Manual; Blue/Silver; 3 m DC Cable; S60/S120 PSU with Rail Mount Adapter; Remote Phosphor Panel 3,200 K; powerCON Schuko cable L0.0007071 S60-RP; 3,200 K; Pole Op; Blue/Silver; 1 m DC Cable; S60/S120 PSU with Rail Mount Adapter; Remote Phosphor Panel 3,200 K; powerCON Bare Ends S60-RP; 3,200 K; Pole Op; Black; 1 m DC Cable; S60/S120 PSU with Rail Mount Adapter; Remote Phosphor Panel 3,200 K; powerCON Bare Ends 10 0007072 L0.0007073 S60-RP; 5,600 K; Manual; Blue/Silver; 3 m DC Cable; S60/S120 PSU with Rail Mount Adapter; Remote Phosphor Panel 5,600 K; powerCON Edison cable L0.0007074 S60-RP: 5.600 K: Manual: Blue/Silver: 3 m DC Cable: S60/S120 PSU with Rail Mount Adapter: Remote Phosphor Panel 5.600 K: powerCON Schuko cable L0.0007076 S60-RP; 5,600 K; Pole Op; Blue/Silver; 1 m DC Cable; S60/S120 PSU with Rail Mount Adapter; Remote Phosphor Panel 5,600 K; powerCON Bare Ends S60-RP; 5,600 K; Pole Op; Black; 1 m DC Cable; S60/S120 PSU with Rail Mount Adapter; Remote Phosphor Panel 5,600 K; powerCON Bare Ends L0.0007077 ... more on request



This ARRI S60-RP Product Information (Ident.-No.: 80.0006855) is published by Arnold & Richter Cine Technik, September 2022 © ARRI/2022 Technical data and offerings are subject to change without notice. All rights reserved. Without any warranty. Not binding 09/2022. ARRI and SkyPanel are registered trademarks of Arnold & Richter Cine Technik GmbH & Co. Betriebs KG. **Technical Specifications**

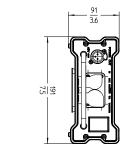


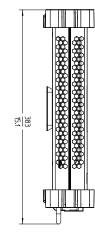


69 2.7

20)

133 5.2





SkyPanel S60-RP				
Optical System	Swappable Remote Phosphor Panels			
Light Aperture	645 x 300 mm / 25.4 x 11.8"			
Beam Angle	105° (Half Peak Angle)			
Weight	10,6 kg / 23.2 lbs (Fixture only, incl. Diffusion) 12,6 kg / 27.8 lbs (Manual Version) 14,1 kg / 31.1 lbs (P. O. Version)			
Handling	Aluminium Yoke, High Strength Tilt Lock, Pole Operation Option (Pan & Tilt)			
Mounting	28 mm Spigot (Junior Pin)			
Tilt Angle	+/- 90°			
Lamphead Voltage Input	48 V DC			
Power Consumption	400 W Maximum			
Lamphead Power Connection	Male 3-Pin XLR - 15 A (Pin 1: Negative / Pin 2: Positive)			
Battery Connector	Male 4-Pin XLR - 10 A (Pin 1: Negative / Pin 4: Positive)			
Battery DC Voltage Range	23 to 36 V DC			
Battery Mode Light Output	50 % of total output			
White Light	changeable Remote Phosphors Panels: 2,700 K; 3,200 K; 4,300 K; 5,600 K; 6,500 K; 10,000 K & Chroma Green			
Color Temperature Tolerance	4 to 5 SDCM			
Color Rendition	2,700K: CRI > 98, TLCI > 98 3,200K: CRI > 98, TLCI > 98 4,300K: CRI > 97, TLCI > 98 5,600K: CRI > 97, TLCI > 96 6,500K: CRI > 97, TLCI > 96 6,500K: CRI > 96, TLCI > 94 10,000K: CRI > 92, TLCI > 88			
Dimming	0 to 100 % continuous			
Control	On-Board Controller, 5-Pin DMX In and Through, EtherCon LAN network connectivity, USB-A, Art-Net, sACN			
Remote Device Management (RDM)	DMX Setup, Hour Counter and Standard & Manufacturer RDM commands			
Software Interface	Ethernet: DMX Setup, Fixture Status and Firmware Upgrade through PC, Mac USB-A: Software Upgrade via flash drive			
Housing Color	Blue/Silver, Black			
Ambient Temperature Operation	-20 to +45 °C (-4 to +113 °F)			
Protection Class / IP Rating	III / IP20			
Estimated LED Lifetime (L70)	50,000 hours			
Estimated Color Shift Over Lifetime (CCT)	+/- 5 %			
Certifications & Declarations of Conformity	CE, UKCA, CB, ENEC, cNRTLus, FCC, PSE			

Power Supply Unit for SkyPanel S60/120-C			
Power Supply Input Range	100 to 240 V ~, 50/60 Hz		
Power Supply Output Range	48 V DC		
Power Input Connection	powerCON TRUE1 TOP (Bare Ends / Schuko / Edison / Japanese / Chinese cables available)		
Power Output Connection	Female 3-Pin XLR - 10 A (Pin 1: Negative / Pin 2: Positive) powerCON TRUE1 TOP (mains power through)		
Weight	approx. 4 kg / 7.7 lbs		
Dimensions	383 x 191 x 91 mm / 15.1 x 7.5 x 3.6"		
Control	On-Board On/Off Switch		
Mounting	SkyPanel PSU Super Clamp Adapter, Rail Mount Adapter		
Certifications & Declarations of Conformity	CE, UKCA, CB, ENEC, cNRTLus, FCC		



This ARRI S60-RP Product Information (Ident.-No.: 80.0006855) is published by Arnold & Richter Cine Technik, September 2022 © ARRI/2022 Technical data and offerings are subject to change without notice. All rights reserved. Without any warranty. Not binding 09/2022. ARRI and SkyPanel are registered trademarks of Arnold & Richter Cine Technik GmbH & Co. Betriebs KG. All specifications are nominal / typical values.

www.arri.com