



Main Features

- True Fresnel lens light characteristics
- Vibrant color selection (RGB+W color gamut)
- Hue and saturation control
- High color rendering
- Low power consumption
- RDM implementation
- Fan mode selection

B Extended Warranty



Unique LED lights with true Fresnel perfomance

The ARRI L-Series is a wide-ranging family of LED Fresnel that provides gaffers and lighting designers with the versatility and quality they require in digital lighting fixtures.

L-Series fixtures were the first LED lights to truly incorporate Fresnel characteristics such as continuous focusability from spot to flood and a smooth, homogenous light field.

Encompassing multiple power classes, the L-Series offers solutions for almost any application, from large television studios to small interview setups and everything in-between. The L10 is the brightest and largest L-Series lamphead to date. Its substantial 10 inch Fresnel lens and powerful output allow for more distant fixture placement and the wrapping of light around objects in a natural and pleasing way. The L10 is bright as a 2,000 W tungsten Fresnel, but only consumes 400 W. When compared to the L7, the L10 is twice the brightness.

The L10 as well as L5 and L7 take full advantage of LED technology by allowing complete control over light intensity and color. At the heart of the L-Series are a few core concepts: tuneability, color fidelity, high build quality and ease of use. Three simple knobs permit the brightness, color temperature from 2,800 K to 10,000 K and green/magenta point to be fine-tuned, while a focus knob on the side of each fixture allows for smooth adjustment of the beam spread, just like conventional source. With color mode the calibrated light engine of L10 enables to set hue and saturation values, creating a huge range of vivid colors.

In conjunction with Stellar, ARRI's new lighting control app, the L10 brings even more features – including more than predefined gels (Lee and Rosco) and light sources known from SkyPanel.

Apps



📢 ARRI Photometrics

Available Accessories



Models

Version	Mounting	Color
L10-C	Manual	blue/silver
L10-C	Manual	black
L10-C	Pole Operated	blue/silver
L10-C	Pole Operated	black
All versions include	on-board control panel 5-pin DMX in and thru connector 28 mm (1 1/8") Junior pin powerCON TRUE1 TOP mains cable	
Manual - Hanging	1.5 m (5 ft) cable with bare e	nds
Manual - Stand-Mount	3 m (10 ft) cable with Schuko connector and line switch or 7 m (23 ft) cable with Edison connector and line switch	
Pole Operated	1.5 m (5 ft) cable with bare ends, pole operation for pan, tilt and focus	

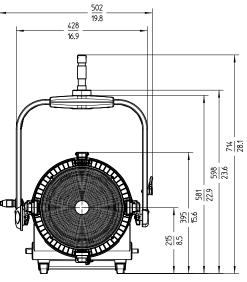
Further versions available.

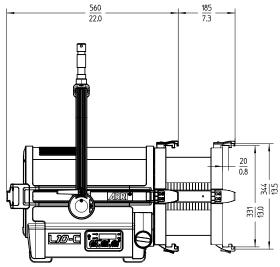




Specifications L10-C

		1
Type of Lamphead	LED Fresnel	
Optical System	focusable Fresnel	
Light Aperture	274 mm / 10"	
Beam Angle	15° to 50° half peak angle	
Lamp Type	RGBW LED light engine	
White Light	2,800 K to 10,000 K continuously variable correlated color temperature	
Colored Light	full RBG+W color gamut with hue and saturation control	
Green-Magenta Adjustment	continuously adjustable (full minusgreen to full plusgreen)	
Color Rendition	CRI average > 95 TLCI average > 91	
Color Temperature Tolerance	+/- 100 K (nominal), +/- 1/8 green-magenta (nominal)	đ
Dimming	0 to 100 % continuous	
Mechanical		
Versions	manual, pole operated	
Handling	adjustable sliding stirrup high-strength tilt lock pole operation option (pan, tilt, focus)	
Mounting	spigot 28 mm Junior pin	
Housing Color	blue/silver, black	
Tilt Angle	+/- 90°	
Weight - Manual Weight - Pole operated	19.0 kg / 41.1 lbs 20.5 kg / 44.6 lbs	
Control Options		
Control	on-board controller, 5-Pin DMX in & through, Mini-USB	
Remote Device Management (RDM)	DMX setup, hour counter, standard & manufacturer RDM commands	
Software Interface - Mini-USB	DMX setup, fixture status, firmware upgrade through PC or Mac	
Wireless Interface	via SkyLink Receiver	
Electrical		
Power Supply Range	100 - 240 V~, 50 - 60 Hz	
Power Consumption	510 W maximum	
Lamphead Power Connection	powerCON TRUE1 TOP	
Power Switch	on/off switch on powerCON TRUE1 TOP cable	
Protection Class / IP Rating	I / IP20	
Ambient Temperature Operation	-20 to +45° C (-4 to +113° F)	
Estimated LED Lifetime (L70)	50,000 hours	
Estimated Color Shift Over Lifetime (CCT)	+/- 5 %	
Certifications & Declarations of Conformity	CE, CB, ENEC, cNRTLus, FCC, PSE	



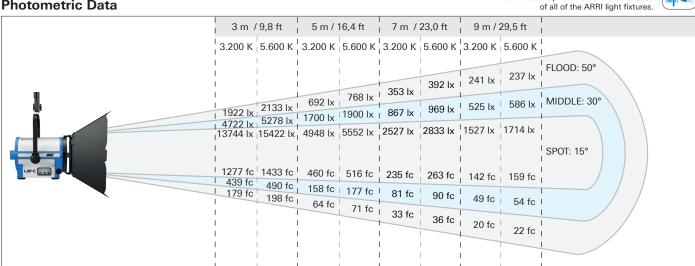


Download ARRI Photometrics from the App Store and Google Play to quickly reference the photometric characteristics

1

All specifications are nominal / typical values.

Photometric Data



This ARRI product information (Ident.-No.: 80.0006457) is published by Arnold & Richter Cine Technik, May 2021 © ARRI/2021 Technical data and offerings are subject to change without notice. All rights reserved. Without any warranty. Not binding 05/2021. ARRI, L-Series & SkyPanel are registered trademarks of Arnold & Richter Cine Technik GmbH & Co. Betriebs KG